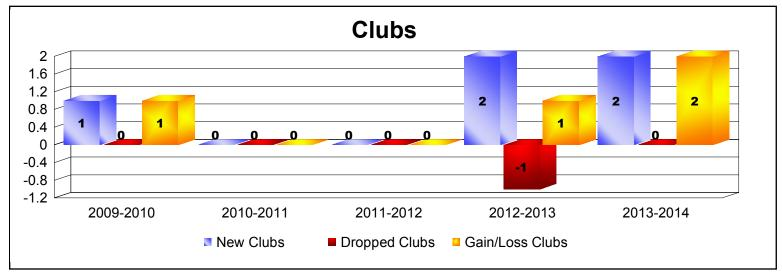
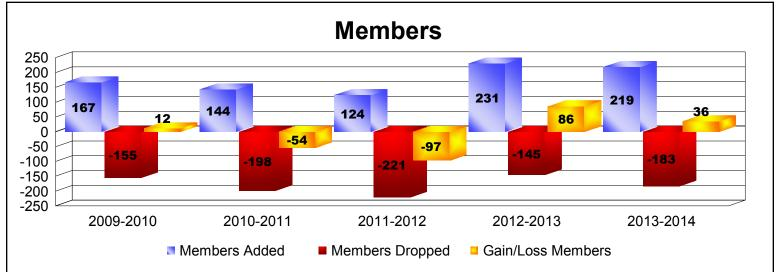
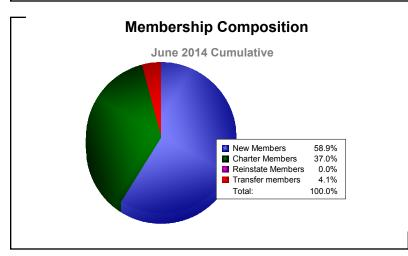
District 12 S

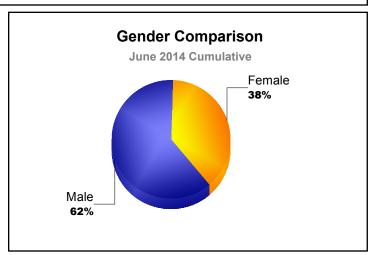
As of June 2014 Cumulative

Year	New Clubs	Dropped Clubs	Gain/ Loss Clubs	New Members	Charter Members	Reinstate Members	Transfer Members	Total Member Added	Total Members Dropped	Gain/ Loss Members
2009-2010	1	0	1	120	35	6	6	167	-155	12
2010-2011	0	0	0	136	0	3	5	144	-198	-54
2011-2012	0	0	0	96	0	19	9	124	-221	-97
2012-2013	2	-1	1	158	62	3	8	231	-145	86
2013-2014	2	0	2	129	81	0	9	219	-183	36
Average	1	0	1	128	36	6	7	177	-180	-3









MBR0065 Page 1 of 1 9/2/2014 12:28:30PM